Annex F1

Surface Water Quality Monitoring Results

Date	Time	Weather Condition	Water Appearance	Water Condition	Water Temperature (ºC)	Dissolved Oxygen (DO) (mg/L)	рН	Suspended Solids (SS) (mg/L)	Remarks		
3 Oct 19	14:31	Sunny	Light yellow	Clear	29.7	8.12	7.92	6.2	-		
3 Oct 19	14:40	Sunny	Light yellow	Clear	29.9	7.94	7.79	7.1	DP4 (Future, temporary) (Duplicate)		
9 Oct 19	14:54	Sunny	Colourless	Clear	29.5	6.99	7.68	9.5	-		
17 Oct 19	14:48	Sunny	Colourless	Clear	27.2	7.74	7.92	6.4	-		
24 Oct 19	14:25	Sunny	Sunny Unable to collect water sample due to insufficient flow								
31 Oct 19	14:26	Sunny			-						
7 Nov 19	14:12	Sunny		-							
15 Nov 19	14:10	Sunny		-							
21 Nov 19	14:23	Sunny		-							
28 Nov 19	14:26	Sunny		-							
5 Dec 19	14:23	Rainy		-							
12 Dec 19	14:22	Sunny		-							
18 Dec 19	14:33	Sunny			-						
27 Dec 19	14:27	Sunny		Unable to	collect water samp	ole due to insuffici	ient flow		-		
					Averag	e 7.70	7.83	7.3	-		
					Mi	n 6.99	7.68	6.2	-		
					Ma	x 8.12	7.92	9.5	-		

Table F1.1Surface Water Quality Monitoring Results at DP4T

Date	Time	Weather Condition	Water Appearance	Water Condition	Water Temperature	Dissolved Oxygen (DO)	pН	Suspended Solids (SS)	Remarks			
					(°C)	(mg/L)		(mg/L)				
3 Oct 19	14:20	Sunny	Unable to collect water sample due to insufficient flow									
9 Oct 19	14:27	Sunny	Colourless	Clear	30.0	7.64	7.70	4.2	-			
9 Oct 19	14:37	Sunny	Colourless	Clear	29.9	7.59	7.64	4.0	DP6 (Duplicate)			
17 Oct 19	14:23	Sunny	Colourless	Clear	27.8	7.72	7.99	6.0	-			
17 Oct 19	14:31	Sunny	Colourless	Clear	27.5	7.78	7.84	6.5	DP6 (Duplicate)			
24 Oct 19	14:18	Sunny			-							
31 Oct 19	14:18	Sunny			-							
7 Nov 19	14:20	Sunny		-								
15 Nov 19	14:21	Sunny		-								
21 Nov 19	14:08	Sunny	Unable to collect water sample due to insufficient flow -									
28 Nov 19	14:12	Sunny	Unable to collect water sample due to insufficient flow -									
5 Dec 19	14:08	Rainy	Unable to collect water sample due to insufficient flow -									
12 Dec 19	14:10	Sunny		-								
18 Dec 19	14:45	Sunny			-							
27 Dec 19	14:18	Sunny		Unable to	collect water sam	ple due to insuffic	ient flow		-			
					Averag	e 7.68	7.79	5.2	-			
					Mi	n 7.59	7.64	4.0	-			
					Ma	x 7.78	7.99	6.5	-			

Table F1.2Surface Water Quality Monitoring Results at DP6

Figure F1.1 Graphical Presentation for Surface Water Quality Monitoring (DO)

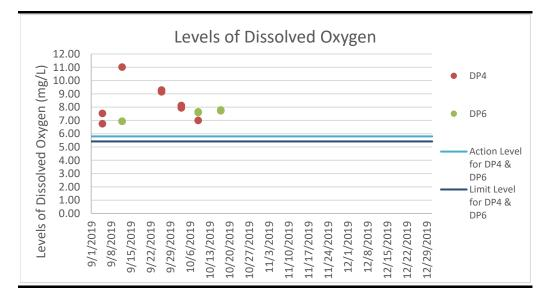
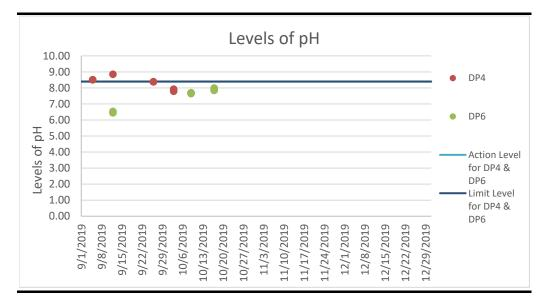


Figure F1.2 Graphical Presentation for Surface Water Quality Monitoring (pH)



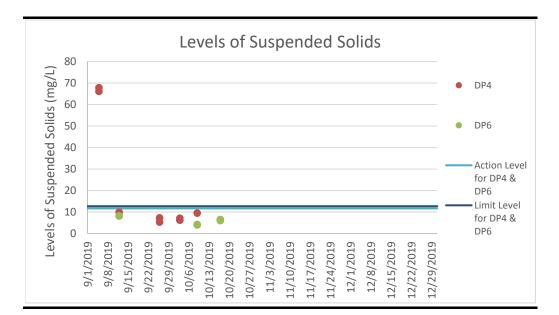


Figure F1.3 Graphical Presentation for Surface Water Quality Monitoring (SS)