Annex F1

## Surface Water Quality Monitoring Results

Date Weather Water Water Water Dissolved Suspended Time pН Remarks Solids (SS) Condition Appearance Condition Temperature Oxygen (DO) (°C) (mg/L)(mg/L)7 Jan 21 Unable to collect water sample due to insufficient flow 14:32 Sunny \_ Unable to collect water sample due to insufficient flow 14 Jan 21 14:30 Sunny Unable to collect water sample due to insufficient flow 20 Jan 21 14:28 Sunny 28 Jan 21 14:20Sunny Unable to collect water sample due to insufficient flow 4 Feb 21 Unable to collect water sample due to insufficient flow 14:19 Sunny 9 Feb 21 14:23 Cloudy Unable to collect water sample due to insufficient flow 17 Feb 21 14:14Sunny Unable to collect water sample due to insufficient flow 25 Feb 21 Light yellow Semi clear 20.3 8.09 7.58 13.0 14:40Cloudy Semi clear 20.5 8.07 25 Feb 21 14:53 Cloudy Light yellow 7.65 12.7 DP4 (Future, temporary) (Duplicate) 4 Mar 21 Unable to collect water sample due to insufficient flow 14:24Rainy 11 Mar 21 14:23 Sunny Unable to collect water sample due to insufficient flow 18 Mar 21 14:26 Sunny Unable to collect water sample due to insufficient flow 25 Mar 21 14:25 Sunny Unable to collect water sample due to insufficient flow 1 Apr 21 14:28Sunny Unable to collect water sample due to insufficient flow Unable to collect water sample due to insufficient flow 8 Apr 21 14:39 Cloudy Unable to collect water sample due to insufficient flow 15 Apr 21 14:22 Rainy 22 Apr 21 14:28 Sunny Unable to collect water sample due to insufficient flow Unable to collect water sample due to insufficient flow 29 Apr 21 14:36 Sunny 6 May 21 14:30Sunny Unable to collect water sample due to insufficient flow 13 May 21 14:27 Sunny Unable to collect water sample due to insufficient flow Unable to collect water sample due to insufficient flow 20 May 21 14:33 Sunny 27 May 21 11:58 Unable to collect water sample due to insufficient flow Sunny 28.3 3 Jun 21 14:23 Sunny Light vellow Semi clear 7.28 8.84 32.3 3 Jun 21 14:26 Sunny Light yellow Semi clear 28.3 7.34 8.82 -DP4T (Remeasurement) 3 Jun 21 14:35 Light yellow Semi clear 28.47.29 8.82 32.0 DP4T (Duplicate) Sunny 3 Jun 21 Light yellow DP4T (Duplicate) (Remeasurement) Semi clear 28.3 7.35 8.82 14:38Sunny -10 Jun 21 14:29 Sunny Light yellow Semi clear 29.5 8.06 8.61 10.6 10 Jun 21 Light yellow Semi clear 29.3 8.06 DP4T (Remeasurement) 14:30 Sunny 8.61 -DP4T (Duplicate) 10 Jun 21 14:37 Light yellow Semi clear 29.4 8.06 8.58 10.2 Sunny 10 Jun 21 14:39 Light yellow Semi clear 29.47.99 8.56 DP4T (Duplicate) (Remeasurement) Sunny -17 Jun 21 Light vellow 29.9 7.80 8.48 14:36 Sunny Semi clear 7.1 17 Jun 21 14:38 Sunny Light yellow Semi clear 29.8 7.85 8.50 DP4T (Remeasurement) -17 Jun 21 DP4T (Duplicate) Sunny Light yellow Semi clear 29.8 7.79 8.50 7.2 14:4517 Jun 21 14:49Sunnv Light vellow Semi clear 29.7 7.79 8.47 DP4T (Duplicate) (Remeasurement)

## Table F1.1 Surface Water Quality Monitoring Results at DP4T (During Construction Phase)

ENVIRONMENTAL RESOURCES MANAGEMENT

GREEN VALLEY LANDFILL LTD.

Date	Time	Weather	Water	Water	Water	Dissolved	pН	Suspended	Remarks			
		Condition	Appearance	Condition	Temperature	Oxygen (DO	))	Solids (SS)				
					(°C)	(mg/L)		(mg/L)				
24 Jun 21	15:50	Rainy		Unable to	collect water sam	ple due to insuf	ficient flow		-			
30 Jun 21	14:26	Sunny		Unable to		-						
8 Jul 21	14:29	Sunny		Unable to		-						
15 Jul 21	14:39	Sunny	Light yellow	Semi clear	30.6	7.67	8.54	2.6	-			
15 Jul 21	14:40	Sunny	Light yellow	Semi clear	30.7	7.64	8.52	-	DP4T (Remeasurement)			
15 Jul 21	14:48	Sunny	Light yellow	Semi clear	30.9	7.65	8.65	2.5	DP4T (Duplicate)			
15 Jul 21	14:49	Sunny	Light yellow	Semi clear	30.8	7.66	8.62	-	DP4T (Duplicate) (Remeasurement)			
22 Jul 21	14:26	Sunny		Unable to	collect water sam	ple due to insuf	ficient flow		-			
29 Jul 21	15:00	Cloudy		Unable to	collect water sam	ple due to insuf	ficient flow		-			
5 Aug 21	14:25	Rainy		Unable to	collect water sam	ple due to insuf	ficient flow		-			
12 Aug 21	14:24	Rainy		Unable to collect water sample due to insufficient flow -								
19 Aug 21	14:28	Sunny		Unable to collect water sample due to insufficient flow -								
26 Aug 21	14:18	Sunny		Unable to collect water sample due to insufficient flow -								
2 Sep 21	14:29	Sunny		Unable to	-							
9 Sep 21	14:29	Sunny		Unable to	-							
16 Sep 21	15:30	Rainy		Unable to	collect water sam	ple due to insuf	ficient flow		-			
23 Sep 21	14:45	Sunny		Unable to	collect water sam	ple due to insuf	ficient flow		-			
30 Sep 21	14:26	Sunny		Unable to	collect water sam	ple due to insuf	ficient flow		-			
7 Oct 21	14:23	Sunny		Unable to	collect water sam	ple due to insuf	ficient flow		-			
15 Oct 21	10:39	Rainy		Unable to	collect water sam	ple due to insuf	ficient flow		-			
21 Oct 21	14:48	Cloudy		Unable to	collect water sam	ple due to insuf	ficient flow		-			
28 Oct 21	14:25	Sunny		Unable to	collect water sam	ple due to insuf	ficient flow		-			
4 Nov 21	14:18	Sunny		Unable to	collect water sam	ple due to insuf	ficient flow					
11 Nov 21	14:18	Sunny	Light yellow	Semi clear	19.7	9.19	8.32	8.6	-			
11 Nov 21	14:38	Sunny	Light yellow	Semi clear	19.3	9.21	7.96	8.7	DP4T (Duplicate)			
18 Nov 21	15:20	Sunny		Unable to	collect water sam	ple due to insuf	ficient flow					
					Avera	<b>ge</b> 8.02	8.37	12.3	-			
					Μ	lin 7.31	7.58	2.5	-			
					Μ	lax 9.21	8.83	32.3	-			

Table F1.2Surface Water Quality Monitoring Results at DP4T (During Operation Phase)

Date	Time	Weather Condition	Water Appearance	Water Condition	Water Temperature (oC)	Ammoniacal- nitrogen (mg/L)	COD	Suspended Solids (SS) (mg/L)	Remarks			
25 Nov 21	15:33	Sunny		Unable to o	collect water san	ple due to insuffic	cient flow		-			
28 Dec 21	10:46	Sunny		Unable to o	collect water san	ple due to insuffic	cient flow		-			
				Average				-	-			
					Mir	l -	-	-	-			
Max									-			
Notes: DP4	Notes: DP4 was temporary relocated to DP4 (Future, temporary) (i.e. DP4T) as an interim discharge point from the monitoring event on 16 May 2019.											

Date	Time	Weather Condition	Water	Water Condition	Water	Dissolved	pН	Suspended	Remarks		
		Condition	Appearance	Condition	Temperature (°C)	Oxygen (DO) (mg/L)		Solids (SS) (mg/L)			
7 Jan 21	14:19	Sunny		Unable to	collect water samp	le due to insuffici	ent flow	-	-		
14 Jan 21	14:16	Sunny		Unable to collect water sample due to insufficient flow -							
20 Jan 21	14:13	Sunny		Unable to	collect water samp	le due to insuffici	ent flow		-		
28 Jan 21	14:07	Sunny		Unable to	collect water samp	le due to insuffici	ent flow		-		
4 Feb 21	14:09	Sunny			collect water samp				-		
9 Feb 21	14:10	Cloudy			collect water samp				-		
17 Feb 21	14:05	Sunny			collect water samp				-		
25 Feb 21	14:16	Cloudy			collect water samp				-		
4 Mar 21	14:08	Rainy		Unable to	collect water samp	le due to insuffici	ent flow		-		
11 Mar 21	14:07	Sunny			collect water samp				-		
18 Mar 21	14:09	Sunny			collect water samp				-		
25 Mar 21	14:06	Sunny		Unable to	collect water samp	le due to insuffici	ent flow		-		
1 Apr 21	14:09	Sunny		Unable to	collect water samp	le due to insuffici	ent flow		-		
8 Apr 21	14:23	Cloudy		Unable to	collect water samp	le due to insuffici	ent flow		-		
15 Apr 21	14:08	Rainy			collect water samp				-		
22 Apr 21	14:09	Sunny		Unable to	collect water samp	le due to insuffici	ent flow		-		
29 Apr 21	14:27	Sunny		Unable to	collect water samp	le due to insuffici	ent flow		-		
6 May 21	14:12	Sunny		Unable to	collect water samp	le due to insuffici	ent flow		-		
13 May 21	14:09	Sunny		Unable to	collect water samp	le due to insuffici	ent flow		-		
20 May 21	14:09	Sunny		Unable to	collect water samp	le due to insuffici	ent flow		-		

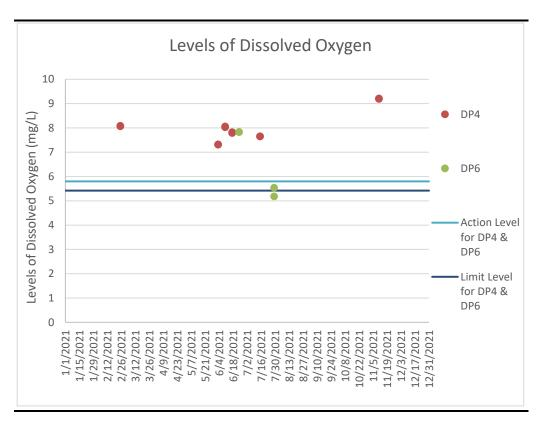
ENVIRONMENTAL RESOURCES MANAGEMENT

Date	Time	Weather	Water	Water	Water	Dissolved	pН	Suspended	Remarks		
		Condition	Appearance	Condition	Temperature	Oxygen (DO)		Solids (SS)			
					(°C)	(mg/L)		(mg/L)			
27 May 21	11:43	Sunny		Unable to	-						
3 Jun 21	14:09	Sunny		Unable to	-						
10 Jun 21	14:09	Sunny		Unable to	-						
17 Jun 21	15:05	Sunny		Unable to	-						
24 Jun 21	15:14	Rainy	Light yellow	Semi clear	26.0	7.83	9.17	83.6	-		
24 Jun 21	15:16	Rainy	Light yellow	Semi clear	26.1	7.83	9.17	-	DP6 (Remeasurement)		
24 Jun 21	15:24	Rainy	Light yellow	Semi clear	26.1	7.81	9.17	79.8	DP6 (Duplicate)		
24 Jun 21	15:26	Rainy	Light yellow	Semi clear	26.1	7.85	9.15	-	DP6 (Duplicate) (Remeasurement		
30 Jun 21	14:08	Sunny		Unable to	collect water samp	le due to insuffici	ent flow		-		
8 Jul 21	14:10	Sunny		Unable to	collect water samp	le due to insuffici	ent flow		-		
15 Jul 21	14:08	Sunny		Unable to	collect water samp	le due to insuffici	ent flow		-		
22 Jul 21	14:10	Sunny		Unable to	collect water samp	le due to insuffici	ent flow		-		
29 Jul 21	14:24	Cloudy	Light yellow	Semi clear	29.4	5.01	7.57	123	-		
29 Jul 21	14:35	Cloudy	Light yellow	Semi clear	29.7	5.35	7.56	-	DP6 (Remeasurement)		
29 Jul 21	14:45	Cloudy	Light yellow	Semi clear	29.8	5.57	8.04	120	DP6 (Duplicate)		
29 Jul 21	14:50	Cloudy	Light yellow	Semi clear	29.8	5.50	7.91	-	DP6 (Duplicate) (Remeasurement		
5 Aug 21	14:15	Rainy	0	Unable to	collect water samp	le due to insuffici	ent flow		-		
12 Aug 21	14:13	Rainy		Unable to collect water sample due to insufficient flow -							
19 Aug 21	14:14	Sunny		Unable to collect water sample due to insufficient flow -							
26 Aug 21	14:08	Sunny		Unable to collect water sample due to insufficient flow -							
2 Sep 21	14:08	Sunny		Unable to collect water sample due to insufficient flow -							
9 Sep 21	14:12	Sunny		Unable to collect water sample due to insufficient flow -							
16 Sep 21	15:18	Rainy		Unable to	collect water samp	le due to insuffici	ent flow		-		
23 Sep 21	14:30	Sunny			collect water samp				-		
30 Sep 21	14:10	Sunny			collect water samp				-		
7 Oct 21	14:08	Sunny			collect water samp				-		
15 Oct 21	11:02	Rainy			collect water samp				-		
21 Oct 21	14:42	Cloudy			collect water samp				-		
28 Oct 21	14:16	Sunny			collect water samp				-		
4 Nov 21	14:00	Sunny			collect water samp				-		
11 Nov 21	14:10	Sunny			collect water samp				-		
18 Nov 21	15:16	Sunny			collect water samp				-		
		2			Averag		8.47	101.6	-		
					-	<b>n</b> 5.18	7.57	79.8	-		
						<b>x</b> 7.83	9.17	123	-		

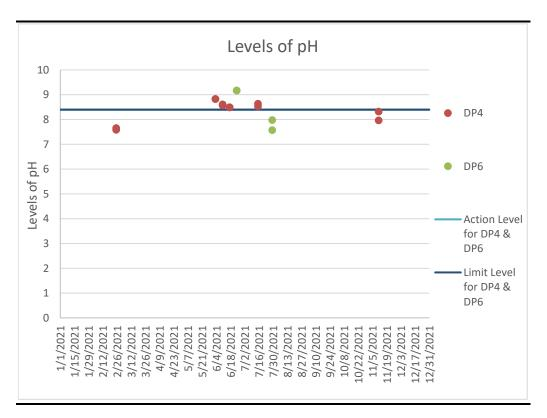
Table F1.4Surface Water Quality Monitoring Results at DP6 (During Operation Phase)

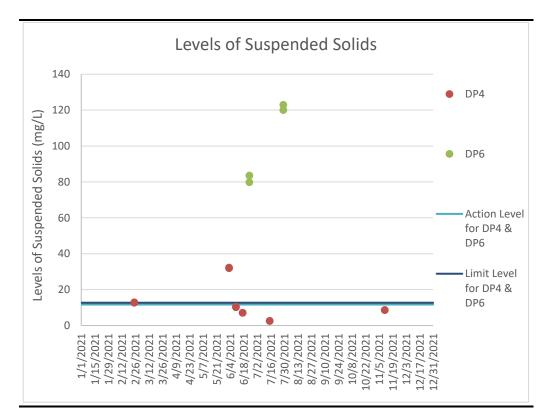
Date	Time	Weather Condition	Water Appearance	Water Condition	Water Temperature (oC)	Ammoniacal- nitrogen (mg/L)	COD	Suspended Solids (SS) (mg/L)	Remarks
25 Nov 21	15:17	Sunny		Unable to	collect water san	nple due to insuffi		-	
28 Dec 21	10:42	Sunny		Unable to	collect water san	nple due to insuffi	cient flow		-
				Average				-	-
				Min				-	-
				Max				-	-

## *Figure F1.1 Graphical Presentation for Surface Water Quality Monitoring (DO) (During Construction Phase)*



*Figure F1.2 Graphical Presentation for Surface Water Quality Monitoring (pH) (During Construction Phase)* 





## *Figure F1.3 Graphical Presentation for Surface Water Quality Monitoring (SS) (During Construction Phase)*