Table F1.1 Surface Water Quality Monitoring Results at DP4T

Date	Time	Weather Condition	Water Appearance	Water Condition	Water Temperature	Dissolved Oxygen (DO)	pН	Suspended Solids (SS)	Remarks
		Continuit	Tippearance	Condition	(°C)	(mg/L)		(mg/L)	
3 Jan 20	14:18	Sunny		Unable to	collect water sam		ient flow		-
9 Jan 20	14:12	Sunny		Unable to		-			
16 Jan 20	14:18	Sunny		Unable to	collect water sam	ple due to insuffici	ient flow		-
23 Jan 20	14:43	Sunny		Unable to	collect water sam	ple due to insuffici	ient flow		-
30 Jan 20	13:49	Sunny		Unable to	collect water sam	ple due to insuffici	ient flow		-
6 Feb 20	14:13	Sunny		Unable to	collect water sam	ple due to insuffici	ient flow		-
12 Feb 20	14:23	Sunny		Unable to	collect water sam	ple due to insuffici	ient flow		-
20 Feb 20	14:06	Sunny	Colourless	Semi-clear	17.7	9.83	7.91	18.6	-
20 Feb 20	14:17	Sunny	Colourless	Semi-clear	17.9	9.80	7.60	20.7	DP4 (Future, temporary)
									(Duplicate)
27 Feb 20	14:22	Sunny			collect water sam				- · · · · · · · · · · · · · · · · · · ·
5 Mar 20	14:24	Sunny		Unable to	collect water sam	ple due to insuffici	ient flow		-
12 Mar 20	14:22	Cloudy		Unable to	collect water sam	ple due to insuffici	ient flow		-
18 Mar 20	15:27	Rainy		Unable to		-			
26 Mar 20	14:32	Sunny		Unable to	collect water sam	ple due to insuffici	ient flow		-
2 Apr 20	14:41	Cloudy	Light yellow	Clear	19.3	9.17	8.36	9.8	-
2 Apr 20	14:51	Cloudy	Light yellow	Clear	19.3	9.21	8.06	10.8	DP4 (Future, temporary)
									(Duplicate)
9 Apr 20	15:09	Sunny	Light yellow	Semi-clear	23.4	8.36	8.38	8.9	-
l6 Apr 20	14:32	Sunny	Colourless	Clear	25.4	8.40	7.51	5.8	-
6 Apr 20	14:41	Sunny	Colourless	Clear	25.6	8.40	7.43	6.6	DP4 (Future, temporary)
									(Duplicate)
24 Apr 20	13:54	Cloudy	Colourless	Clear	20.2	8.67	8.05	7.7	-
24 Apr 20	14:04	Cloudy	Colourless	Clear	20.2	8.56	7.95	8.2	DP4 (Future, temporary)
									(Duplicate)
29 Apr 20	14:24	Sunny		Unable to	collect water sam	ple due to insuffici	ient flow		-
<sup>7</sup> May 20	14:24	Sunny		Unable to	collect water sam	ple due to insuffici	ient flow		-
14 May 20	14:18	Sunny		Unable to	collect water sam	ple due to insuffici	ient flow		-
20 May 20	14:24	Cloudy		Unable to	collect water sam	ple due to insuffici	ient flow		-
28 May 20	15:13	Rainy	Light yellow	Semi-clear	27.6	7.81	7.78	42.2	-
1 Jun 20	14:35	Sunny	Light yellow	Semi clear	30.3	7.96	8.53	8.2	-
4 Jun 20	14:35	Sunny	Light yellow	Semi clear	30.1	7.99	8.49	-	DP4 (Future, temporary)
		-	· .						(Remeasurement)

Date	Time	Weather Condition	Water Appearance	Water Condition	Water Temperature (°C)	Dissolved Oxygen (DO) (mg/L)	рН	Suspended Solids (SS) (mg/L)	Remarks
4 Jun 20	14:46	Sunny	Light yellow	Semi clear	30.4	8.05	8.45	8.4	DP4 (Future, temporary) (Duplicate)
4 Jun 20	14:46	Sunny	Light yellow	Semi clear	30.4	8.08	8.45	-	DP4 (Future, temporary) (Duplicate) (Remeasurement)
11 Jun 20	15:12	Sunny		Unable to	collect water sam	ole due to insuffici	ent flow		-
17 Jun 20	14:26	Sunny	Colourless	Clear	30.3	7.41	8.04	10.6	-
17 Jun 20	14:35	Sunny	Colourless	Clear	30.2	7.42	7.62	10.2	DP4 (Future, temporary) (Duplicate)
24 Jun 20	14:19	Sunny		Unable to	collect water sam	ole due to insuffici	ent flow		-
3 Jul 20	15:06	Cloudy	Light yellow	Semi clear	32.4	7.54	6.35	18.6	-
9 Jul 20	14:28	Sunny		Unable to	collect water sam	ole due to insuffici	ent flow		-
15 Jul 20	14:46	Sunny	Light yellow	Semi clear	31.8	6.82	7.99	28.2	-
15 Jul 20	15:03	Sunny	Light yellow	Semi clear	32	6.83	7.85	27.8	DP4 (Future, temporary) (Duplicate)
23 Jul 20	14:24	Sunny		Unable to	collect water sam	ole due to insuffici	ent flow		-
30 Jul 20	14:26	Sunny			collect water sam				-
6 Aug 20	16:14	Sunny	Light yellow	Semi clear	29.3	7.68	7.40	66.1	-
13 Aug 20	14:56	Sunny		Unable to	collect water samp	ole due to insuffici	ient flow		-
19 Aug 20	14:39	Rainy		Monito	ring was cancelled	due to adverse w	eather		-
27 Aug 20	15:44	Rainy		Unable to	collect water samj	ole due to insuffici	ent flow		-
3 Sep 20	NA	Pouring		Monito	ring was cancelled	due to adverse w	eather		-
10 Sep 20	15:19	Sunny		Unable to	collect water samp	ole due to insuffici	ent flow		-
17 Sep 20	14:48	Sunny		Unable to	collect water samp	ole due to insuffici	ent flow		-
23 Sep 20	14:16	Sunny		Unable to	collect water samp	ole due to insuffici	ent flow		-
30 Sep 20	14:17	Sunny		Unable to	collect water samp	ole due to insuffici	ent flow		-
7 Oct 20	14:29	Sunny		Unable to	collect water samp	ole due to insuffici	ent flow		-
15 Oct 20	14:40	Sunny		Unable to	collect water samp	ole due to insuffici	ient flow		-
21 Oct 20	13:45	Sunny			collect water sam	•			-
29 Oct 20	14:06	Cloudy			collect water sam	•			-
5 Nov 20	14:27	Sunny			collect water sam				-
12 Nov 20	14:20	Sunny			collect water samp				-
19 Nov 20	14:35	Sunny			collect water sam				-
25 Nov 20	14:27	Sunny			collect water samp				-
3 Dec 20	14:22	Sunny			collect water sam	•			-
10 Dec 20	14:01	Cloudy			collect water samp	•			-
17 Dec 20	14:27	Cloudy		Unable to	collect water samp	ole due to insuffici	ient flow		-
23 Dec 20	14:34	Cloudy		Unable to	collect water samp	ole due to insuffici	ient flow		-

Date	Time	Weather	Water	Water	Water	Dissolved	pН	Suspended	Remarks	
		Condition	Appearance	Condition	Temperature	Oxygen (DO)		Solids (SS)		
					(°C)	(mg/L)		(mg/L)		
31 Dec 20	13:32	Cloudy		Unable to collect water sample due to insufficient flow -						
					Average	8.20	7.91	17.6	-	
					Min	6.82	6.35	5.8	-	
					Max	9.83	8.53	66.1	-	

Notes: DP4 was temporary relocated to DP4 (Future, temporary) (i.e. DP4T) as an interim discharge point from the monitoring event on 16 May 2019.

Table F1.2 Surface Water Quality Monitoring Results at DP6

Date	Time	Weather	Water	Water	Water	Dissolved	pН	Suspended	Remarks	
		Condition	Appearance	Condition	Temperature	Oxygen (DO)		Solids (SS)		
					(°C)	(mg/L)		(mg/L)		
3 Jan 20	14:10	Sunny		Unable to	collect water sam	ole due to insuffic	ient flow		-	
9 Jan 20	14:05	Sunny		Unable to	collect water sam	ole due to insuffic	ient flow		-	
16 Jan 20	14:05	Sunny		Unable to	o collect water sam	ole due to insuffic	ient flow		-	
23 Jan 20	14:36	Sunny		Unable to	collect water sam	ole due to insuffic	ient flow		-	
30 Jan 20	13:38	Sunny		Unable to	o collect water sam	ole due to insuffic	ient flow		-	
6 Feb 20	14:06	Sunny		Unable to	o collect water sam	ole due to insuffic	ient flow		-	
12 Feb 20	14:12	Sunny		Unable to	collect water sam	ole due to insuffic	ient flow		-	
20 Feb 20	14:01	Sunny		Unable to	collect water sam	ole due to insuffic	ient flow		-	
27 Feb 20	14:10	Sunny		Unable to	collect water sam	ole due to insuffic	ient flow		-	
5 Mar 20	14:08	Sunny		Unable to		-				
12 Mar 20	14:07	Cloudy		Unable to		-				
18 Mar 20	15:03	Rainy		Unable to	o collect water sam	ole due to insuffic	ient flow		-	
26 Mar 20	14:11	Sunny		Unable to	o collect water sam	ole due to insuffic	ient flow		-	
2 Apr 20	14:24	Cloudy		Unable to	o collect water sam	ole due to insuffic	ient flow		-	
9 Apr 20	14:23	Sunny	Light brown	Turbid	22.7	9.01	9.65	107	-	
9 Apr 20	14:23	Sunny	Light brown	Turbid	22.5	9.04	9.46	-	DP6 (Remeasurement)	
9 Apr 20	14:34	Sunny	Light brown	Turbid	22.7	9.06	9.6	114	DP6 (Duplicate)	
9 Apr 20	14:34	Sunny	Light brown	Turbid	22.6	9.04	9.62	-	DP6 (Duplicate) (Remeasurement)	
16 Apr 20	14:16	Sunny		Unable to	o collect water sam	ole due to insuffic	ient flow		-	
24 Apr 20	13:47	Cloudy		Unable to collect water sample due to insufficient flow -						
29 Apr 20	14:10	Sunny		Unable to	o collect water sam	ole due to insuffic	ient flow		-	
7 May 20	14:12	Sunny		Unable to	o collect water sam	ole due to insuffic	ient flow		-	
14 May 20	14:03	Sunny		Unable to	collect water sam	ole due to insuffic	ient flow		-	

Date	Time	Weather Condition	Water Appearance	Water Condition	Water Temperature (°C)	Dissolved Oxygen (DO) (mg/L)	pН	Suspended Solids (SS) (mg/L)	Remarks
20 May 20	14:12	Cloudy	Colourless	Clear	27.2	8.01	8.21	6.1	-
20 May 20	14:16	Cloudy	Colourless	Clear	27.2	8.01	8.25	6.2	DP6 (Duplicate)
28 May 20	14:48	Rainy	Light yellow	Semi-clear	27.7	7.5	7.32	17.7	-
28 May 20	14:57	Rainy	Light yellow	Semi-clear	27.7	7.43	7.12	16.4	DP6 (Duplicate)
4 Jun 20	14:33	Sunny		Unable to	collect water samp	ole due to insuffici	ent flow		-
11 Jun 20	14:30	Sunny	Colourless	Clear	32.8	7.34	7.86	5.1	-
11 Jun 20	14:42	Sunny	Colourless	Clear	32.7	7.33	8.02	3.2	DP6 (Duplicate)
17 Jun 20	14:10	Sunny		Unable to	collect water samp	ole due to insuffici	ent flow		-
24 Jun 20	14:05	Sunny		Unable to	collect water samp	ole due to insuffici	ent flow		-
3 Jul 20	14:36	Cloudy	Light yellow	Semi clear	34.2	7.20	6.62	14.0	-
3 Jul 20	14:45	Cloudy	Light yellow	Semi clear	34.3	7.11	6.33	14.4	DP6 (Duplicate)
9 Jul 20	14:13	Sunny	0 ,	Unable to	collect water samp	ole due to insuffici	ent flow		-
15 Jul 20	14:31	Sunny			collect water samp				-
23 Jul 20	14:09	Sunny			collect water samp				-
30 Jul 20	14:14	Sunny			collect water samp				-
6 Aug 20	15:34	Sunny	Light yellow	Semi clear	31.6	6.95	7.78	420.0	-
6 Aug 20	15:43	Sunny	Light yellow	Semi clear	31.5	6.88	7.81	432.0	DP6 (Duplicate)
13 Aug 20	14:25	Sunny	Light yellow	Semi clear	29.7	6.85	8.28	30.9	-
13 Aug 20	14:34	Sunny	Light yellow	Semi clear	30.0	6.85	8.20	30.2	DP6 (Duplicate)
19 Aug 20	14:35	Rainy	0 ,	Monito	ring was cancelled	due to adverse we	eather		-
27 Aug 20	15:38	Rainy			collect water samp				-
3 Sep 20	NA	Pouring			ring was cancelled				-
10 Sep 20	15:03	Sunny			collect water samp				-
17 Sep 20	14:27	Sunny	Light yellow	Semi clear	29.1	7.55	8.94	62.9	-
17 Sep 20	14:36	Sunny	Light yellow	Semi clear	28.9	7.52	8.94	-	DP6 (Remeasurement)
17 Sep 20	14:27	Sunny	Light yellow	Semi clear	29.0	7.58	8.87	62.1	DP6 (Duplicate)
17 Sep 20	14:36	Sunny	Light yellow	Semi clear	29.0	7.61	8.89	-	DP6 (Duplicate) (Remeasurement)
23 Sep 20	14:05	Sunny	0 ,	Unable to	collect water samp	ole due to insuffici	ent flow		-
30 Sep 20	14:10	Sunny			collect water samp				-
7 Oct 20	14:18	Sunny			collect water samp				-
15 Oct 20	14:12	Sunny	Light yellow	Semi clear	25.8	8.33	7.60	18.6	-
15 Oct 20	14:26	Sunny	Light yellow	Semi clear	25.9	8.38	7.70	18.3	DP6 (Duplicate)
21 Oct 20	13:52	Sunny	0 ,		collect water samp	ole due to insuffici	ent flow		-
29 Oct 20	14:24	Cloudy			collect water samp				-
5 Nov 20	14:18	Sunny			collect water samp				-
12 Nov 20	14:08	Sunny			collect water samp				-
19 Nov 20	14:30	Sunny			collect water samp				-

Date	Time	Weather	Water	Water	Water	Dissolved	pН	Suspended	Remarks
		Condition	Appearance	Condition	Temperature	Oxygen (DO)		Solids (SS)	
					(°C)	(mg/L)		(mg/L)	
25 Nov 20	14:22	Sunny		Unable to	collect water samp		-		
3 Dec 20	14:26	Sunny		Unable to	collect water samp		-		
10 Dec 20	13:40	Cloudy		Unable to	collect water samp		-		
17 Dec 20	14:16	Cloudy		Unable to	collect water samp		-		
23 Dec 20	14:23	Cloudy		Unable to	collect water samp	ole due to insuffici	ient flow		-
31 Dec 20	13:22	Cloudy		Unable to	collect water samp	ole due to insuffici	ient flow		-
					Average	e 7.75	8.23	76.6	-
					Min	n 6.85	6.33	3.2	-
					Max	<b>x</b> 9.06	9.65	432.0	-

Figure F1.1 Graphical Presentation for Surface Water Quality Monitoring (DO)

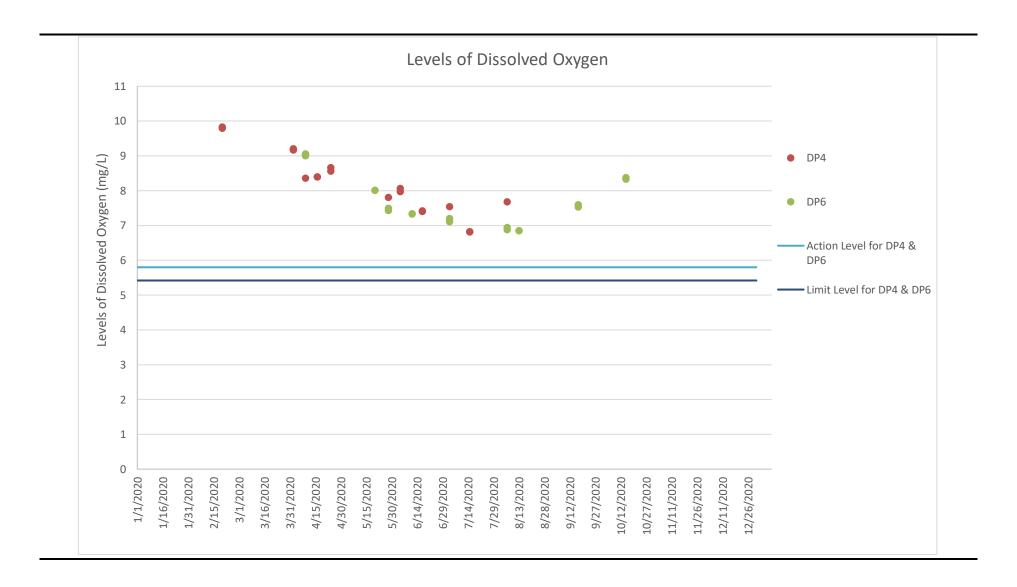


Figure F1.2 Graphical Presentation for Surface Water Quality Monitoring (pH)

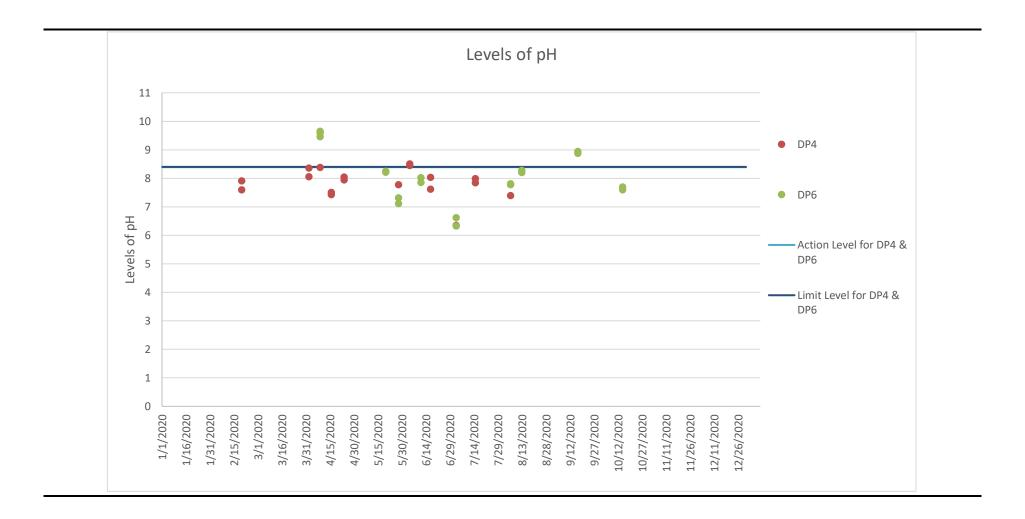
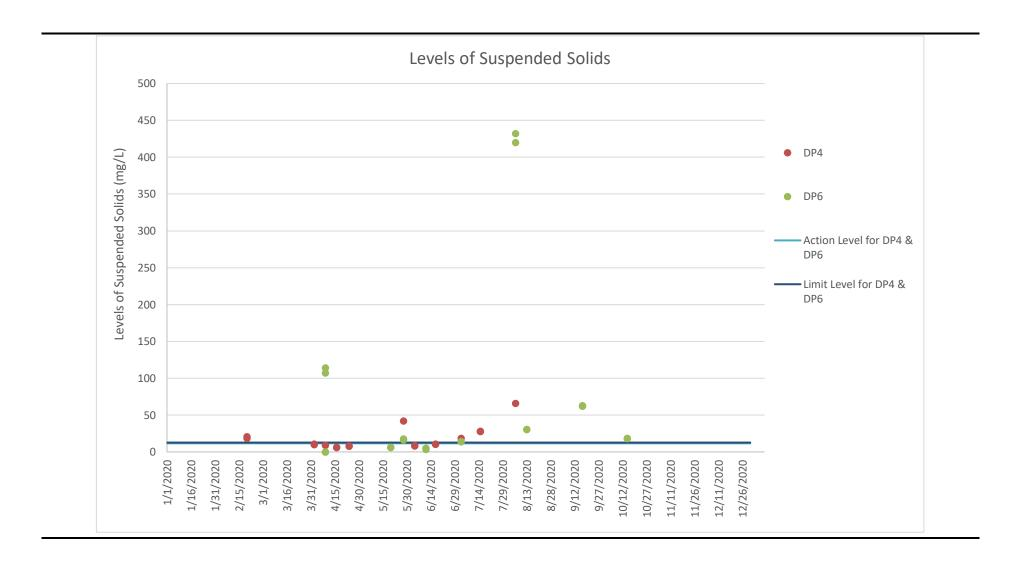


Figure F1.3 Graphical Presentation for Surface Water Quality Monitoring (SS)



Annex F1 - 9